Recurder Karate

Level 2

Songs

Shepherd's Music

Canon


al tern	White Belt -
	Yellow Belt -
	Green Belt -
	Blue Belt -
Min.	Red Belt -
	Black Belt -


Song of the Sea GAB GABC' Skip Right Up **Enchanted Forest EGAB** Belt - When the Saints GABC'D' GABC'D' Go Tell Aunt Rhodie The Bells are Ringing GABC'D' Belt -Twinkle Twinkle DEF#GAD' DGABCF# Yankee Doodle Row Row Your Boat DEF#GAB **CDEG** New World Step Tune CDEGAC'D'E' High 'E' Finger Gym EF#GABC'D'E' Bransle 2 EF#GABC'D'E'


GABC'D'


DF#GABC'D'

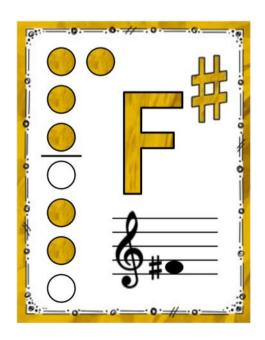





































Song of the Sea






This is a repeat sign, go back to the beginning and play one more time.

This is a dotted half note. it is as long as three quarter notes.

D.C. al Fine D.C. al Fine means: go back to the beginning and play until you see the word Fine

Skip Right Up and Step On Down

White Belt



Enchanted Forest

White Belt

Andante Emma Coulthard








New things to learn for the White Belt.


Stur: A stur is a curved line which connects different notes. You don't breath or tongue between the notes, you play them connected.

Do you Remember...


...how to play the note "E"? Look at the fingering chart if you forget!

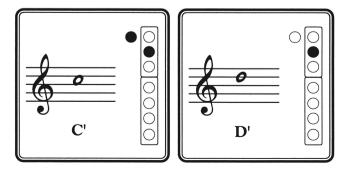


When the Saints Go Marching In




New things to learn for the Yellow Belt.





Go Tell Aunt Rhodie

Yellow Belt

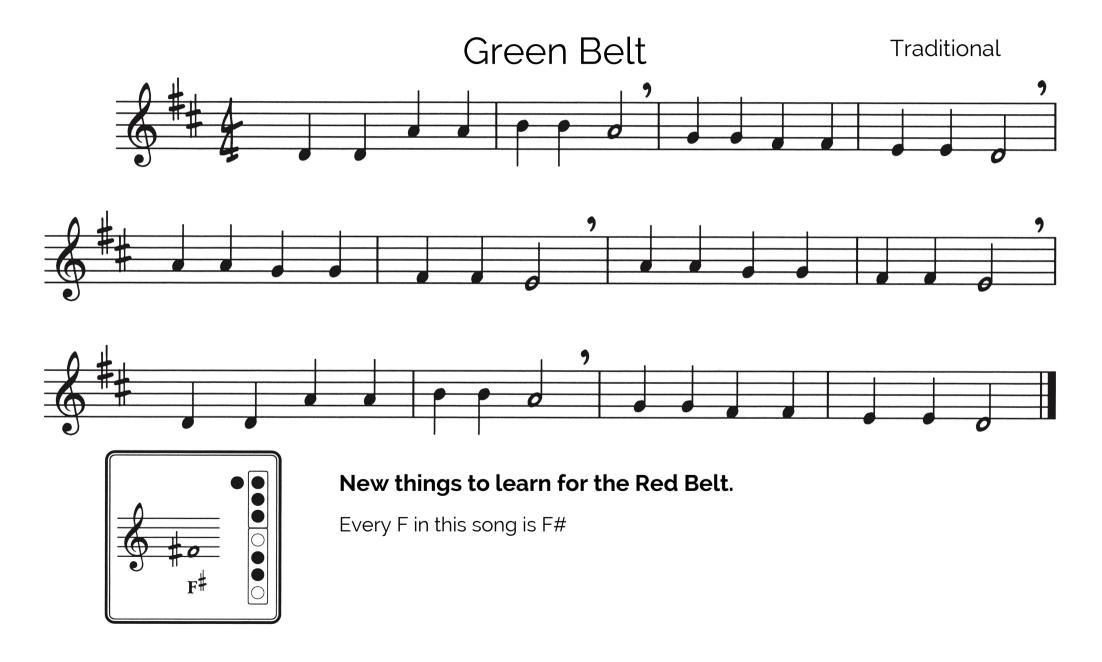


The Bells are Ringing

Yellow Belt



Twinkle Twinkle



Yankee Doodle

Green Belt



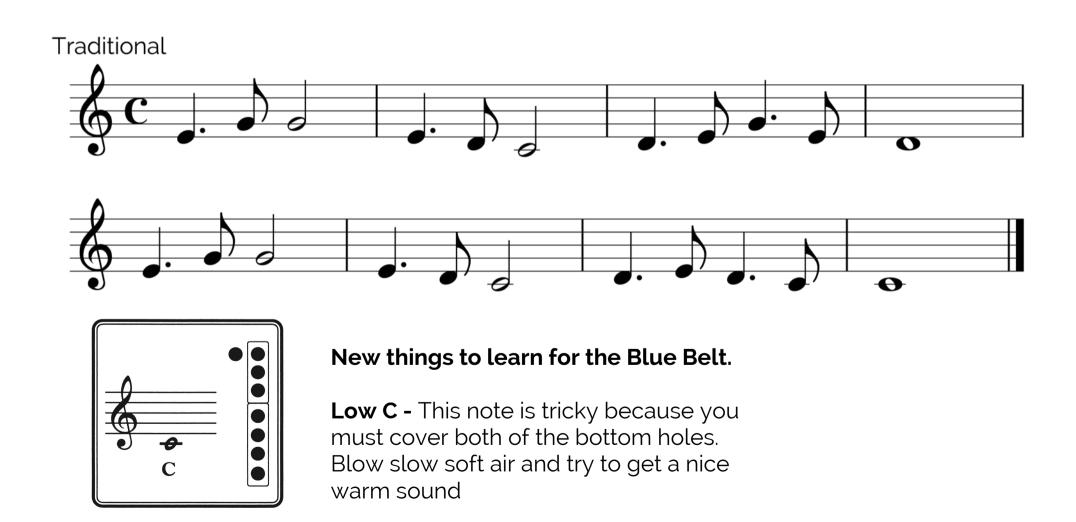
Row Row Your Boat

Blue Belt



New World Symphony - Largo

Blue Belt



Step Tune

Blue Belt

Shaker Melody



High E FInger Gym

Red Belt

Gerald Burakoff





New things to learn for the Red Belt.

High E

Bransle 2

Red Belt

Claude Gervaise 16th cen.

Shepherd's Music

Austrian folk Song

Black Belt







The dots under or on top of a note indicate that it should be played staccato. New things to learn for the Black Belt.

Staccato - To play staccato you must play very short, leaving space between the notes. You should not speed up, just leave a space before you start the next note. The beat remains steady.

Canon

Black Belt

Moritz Hauptmann



New things to learn for the Black Belt.

Canon or a Round - To pass level two you must play this piece with a partner as a round. One player starts and when he gets to the number two, the second player starts playing from the beginning. End after playing the piece 3 times.